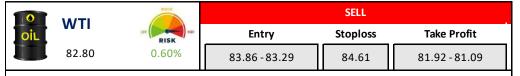
## **PMEX UPDATE**





The scrip is trading below its 50 DMA. The RSI resides at 46.

Martin.	GOLD	RISK	BUY				
105 869.9			Entry	Stoploss	Take Profit		
****	2,003.60	-0.10%	1992 - 1999	1,984.2	2015 - 2023		

The scrip is trading above its 200 DMA. The RSI resides at 68.

DREDIT SUIDED 1 OF PLATINUM BOULD 19743 000000	PLATINUM 🦲		BUY			
	LON	RISK	Entry	Stoploss	Take Profit	
	940.8	-0.22%	932.76 - 936.56	930.61	944.84 - 949.67	


The scrip is trading above its 50 MA (4-hourly). The RSI resides at 61.

	COPPER	-0.28%	SELL			
			Entry Stoploss		Take Profit	
	3.64		3.6635 - 3.6496	3.69	3.6234 - 3.5989	


The scrip is trading above its 50MA (4-hourly). The RSI resides at 50.

	DOW	LER RISK	SELL				
			Entry	Stoploss	Take Profit		
	32,949	-0.21%	33151 - 33053	33,292	32867 - 32645		


The index is trading below its 200 DMA. The RSI resides at 38




The scrip is trading below its 50 MA (4-hourly). The RSI resides at 47.



The scrip is trading above its 50 DMA. The RSI resides at 63.



The scrip is trading above its 200MA (4-hourly). The RSI resides at 56.



The scrip is trading below its 50MA (4-hourly). The RSI resides at 65.



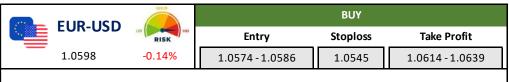
The index is trading below its 200 DMA. The RSI resides at 34.

## PMEX UPDATE



NASDAQ	-0.60%	SELL			
NASDAQ		Entry	Stoploss	Take Profit	
14,331		14440 - 14389	14,537	14273 - 14188	
		•			

The index is trading below its 50 MA (4-hourly). The RSI resides at 37.



The scrip is trading above its 50 MA (4-hourly). The RSI resides at 50.

The scrip is trading above its 50MA (4-hourly). The RSI resides at 58.

	GBP-USD	RISK -0.20%	BUY				
			Entry	Stoploss	Take Profit		
	1.2143		1.212 - 1.2133	1.2081	1.2174 - 1.2208		

The scrip is trading below its 50 MA (4-hourly). The RSI resides at 43.

## **Maior Headlines**

## Oil rises slightly as supply concerns offset weak China data

Oil prices rose in Asian trade on Tuesday, after a drop of more US stock futures were trading slightly lower during Monday's than 3% in the previous session, as worries over supply stirred by conflict in the Middle East blunted a dismal showing of China data. December Brent crude futures, set to expire on Tuesday, rose 36 cents, or 0.41%, to stand at \$87.81 a barrel by 0305 GMT. The more heavily traded January Brent crude futures climbed 29 cents, or 0.34%, to \$86.64 a barrel. see more...

## Gold prices hold above \$2,000 as Fed meeting approaches

key \$2,000 level as uncertainty over the Israel-Hamas war kept safe haven demand elevated before a Federal Reserve meeting continued uncertainty over the Middle Eastern see more...

## Dow futures little changed as indices rebound

evening deals, after major benchmark averages rebounded ahead of the Fed's key interest rate decision and Apple's (NASDAQ:AAPL) earnings result due later in the week. By 6:40 pm ET (10:40 pm GMT) Dow Jones Futures were flat while S&P 500 Futures and Nasdag 100 Futures slipped 0.1%. In extended deals, Pinterest (NYSE:PINS) popped 12%. see more...

## Bank of Japan stands pat, re-defines YCC cap

Gold prices fell slightly on Monday, but remained above the The Bank of Japan (BoJ) board members decided to leave their current policy settings unadjusted, following its October monetary policy review meeting. The Japanese central bank this week. The yellow metal hit a 5-½ month high last week as maintained the interest rate and 10-year JGB yield target at -10bps and 0% respectively. see more...

## EUR/USD remains on the defensive, trades just above 1.0600 mark ahead of Eurozone CPI

The EUR/USD pair struggles to capitalize on the previous day's positive move and trades with a mild negative bias during the Asian session on Tuesday. Spot prices, however, manage to hold above the 1.0600 round figure and remain at the mercy of the US Dollar (USD) price dynamics. The prospects for further tightening by the Federal see more...

GBP/USD hangs near daily low, around mid-1.2100s amid reviving USD demand

The GBP/USD pair edges lower during the Asian session on Tuesday and reverses a part of the previous day's goodish move up of over 85 pips from sub-1.2100 levels. Spot prices currently trade around the 1.2155 region, down just see more...

BUY **USD-JPY** Entry Stoploss **Take Profit** 150.18 149.87 - 149.98 149.36 150.37 - 150.57

<sup>\*</sup> The risk meter is the graphical representation of the probability of the success of the trading signal.

# **ECONOMIC CALENDAR**

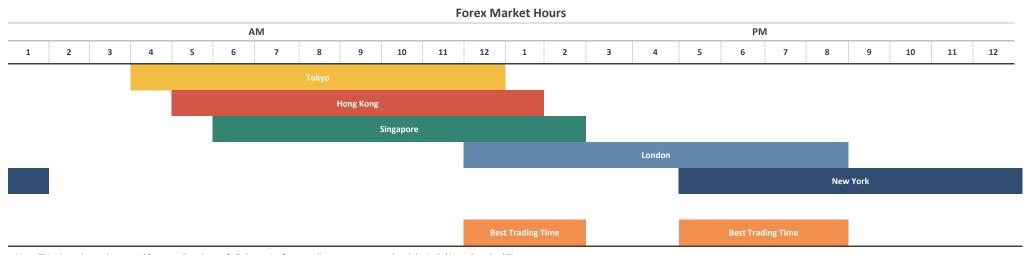


Event	Dates	Time	Currency	Importance	Actual	Forecast	Previous
CPI (YoY) (Oct)	31-Oct-23	3:00 PM	EUR	High Volatility		3.20%	4.30%
CB Consumer Confidence (Oct)	31-Oct-23	7:00 PM	USD	High Volatility		100	103
ADP Nonfarm Employment Change (Oct)	01-Nov-23	5:15 PM	USD	High Volatility		150K	89K
ISM Manufacturing PMI (Oct)	01-Nov-23	7:00 PM	USD	High Volatility		49	49
ISM Manufacturing Prices (Oct)	01-Nov-23	7:00 PM	USD	High Volatility		44.5	43.8
JOLTs Job Openings (Sep)	01-Nov-23	7:00 PM	USD	High Volatility		9.270M	9.610M
Crude Oil Inventories	01-Nov-23	7:30 PM	USD	High Volatility			1.371M
FOMC Statement	01-Nov-23	11:00 PM	USD	High Volatility			
Fed Interest Rate Decision	01-Nov-23	11:00 PM	USD	High Volatility		5.50%	5.50%
FOMC Press Conference	01-Nov-23	11:30 PM	USD	High Volatility			
BoE Interest Rate Decision (Nov)	02-Nov-23	5:00 PM	GBP	High Volatility		5.25%	5.25%
Initial Jobless Claims	02-Nov-23	5:30 PM	USD	High Volatility		210K	210K
Average Hourly Earnings (MoM) (Oct)	03-Nov-23	5:30 PM	USD	High Volatility		0.30%	0.20%
Nonfarm Payrolls (Oct)	03-Nov-23	5:30 PM	USD	High Volatility		188K	336K
Unemployment Rate (Oct)	03-Nov-23	5:30 PM	USD	High Volatility		3.80%	3.80%
S&P Global Services PMI (Oct)	03-Nov-23	6:45 PM	USD	High Volatility		50.9	50.1
ISM Non-Manufacturing PMI (Oct)	03-Nov-23	7:00 PM	USD	High Volatility		53	53.6
ISM Non-Manufacturing Prices (Oct)	03-Nov-23	7:00 PM	USD	High Volatility			58.9

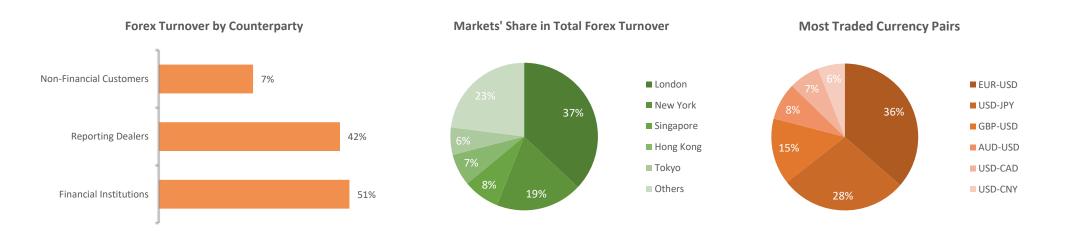
Source: Investing.com

## **FOREX MARKETS' STATISTICS**





Note: This chart shows the normal forex trading times of all the major forex trading centers across the globe in Pakistan Standard Time.



Sources: ACPL Research, Forexmarkethours, Dailyfx, Ig

## **DISCLAIMER**

This report has been prepared by Abbasi and Company (Private) Limited and is provided for information purposes only. Abbasi and Company (Private) Limited (ACPL) is engaged in brokerage business of commodities futures in Pakistan and to provide the trading/ execution facility on Pakistan Mercantile Exchange (PMEX). There is risk of loss in trading in derivatives (futures). The author, directors and other employees of Abbasi and Company (Private) Limited and its affiliates cannot be held responsible for any loss in trading. Futures; futures on margin carries a high level of risk and may not be suitable for all investors. The high degree of leverage can work against the investor/ traders. Before deciding to invest in Commodity derivatives, you should carefully consider your investment objectives, level of experience, and risk appetite. The possibility exists that you could sustain a loss of some or all of your initial investment and therefore you should not invest money that you cannot afford to lose. You should be aware of all the risks associated with futures trading in commodities and other financial products. We take no responsibility for any loss made in investment on any instruments through us. In any event Abbasi and Company (Private) Limited, its affiliates, agents will not be liable to anyone for any loss made or action taken for investment/ trading. Abbasi and Company (Private) Limited, its affiliates, directors and employees cannot be held responsible for any loss in trading due to any problem in connectivity; failure of system; technical problem in the software or any other reason whatever.

All the reports/ recommendations/ trading calls/ opinions are advisory in nature and contains the opinions of the author, which are not to be construed as investment advices. The author, directors and other employees of Abbasi and Company (Private) Limited and its affiliates cannot be held responsible for the accuracy of the information presented herein or for the results of the positions taken based on the opinion

Derivatives trading involve substantial risk. The valuation of the underlying may fluctuate, and as a result, clients may lose their entire original investment. In no event should the content of this research report be construed as an express or an implied promise, guarantee or implication by, or from, Abbasi and Company (Private) Limited that you will profit or that losses can, or will be, limited in any manner whatsoever. Past results are no indication of future performance. The information provided in this report is intended solely for informative purposes and is obtained from sources believed to be reliable. Information is in no way guaranteed. No guarantee of any kind is implied or possible where projections of future conditions are attempted. Investments in securities market are subject to market risks, read all the related documents carefully before investing.

All rights reserved by Abbasi and Company (Private) Limited. This report or any portion hereof may not be reproduced, distributed, or published by any person for any purpose whatsoever. Nor can it be sent to a third party without prior consent of Abbasi and Company (Private) Limited. Action could be taken for unauthorized reproduction, distribution, or publication.

The research analyst, primarily involved in the preparation of this report, certifies that (1) the views expressed in this report accurately reflect his/her personal views about the subject commodity/index /currency pair and (2) no part of his/her compensation was, is or will be directly or indirectly related to the specific recommendations or views expressed in this report.

### **DISCLOSURE**

Following exchange rates are used to convert investment and profit values:

- USD/PKR: 281.50

JPY/PKR: 1.88

To arrive at our Target Price, Abbasi & Company (Private) Limited uses following methods:

- Technical Analysis
- Fundamental Analysis

Furthermore, profit and returns are inclusive of all expenses including PMEX Fee, ACPL Fee & Sales Tax

#### RESEARCH DISSEMINATION POLICY

Abbasi & Company (Private) Limited endeavors to make all reasonable efforts to disseminate research to all eligible clients in a timely manner through either physical or electronic distribution such as email, fax mail etc. Nevertheless, all clients may not receive the material at the same time.

### PREPARED BY

Haroon Abdul Razzaq Phone: (+92) 42 38302028 Ext: 116

Email: haroon@abbasiandcompany.com

### RESEARCH DEPARTMENT

6 - Shadman, Lahore Phone: (+92) 42 38302028; Ext: 116, 117 Email: research@abbasiandcompany.com web: www.abbasiandcompany.com

### **HEAD OFFICE**

6 - Shadman, Lahore Phone: (+92) 42 38302028 Email: support@abbasiandcompany.com web: www.abbasiandcompany.com